




ENVIRONMENTAL PRODUCT DECLARATION

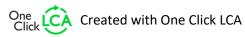
IN ACCORDANCE WITH EN 15804+A2 & ISO 14025 / ISO 21930

Llentab color coated polyester steel plates Llentab Steel AB



EPD HUB, HUB-0320

Publishing date 4 March 2023, last updated date 4 March 2023, valid until 4 March 2028







GENERAL INFORMATION

MANUFACTURER

Website	www.llentab.com
Contact details	maria.syversen@llentab.se
Address	Hallindenvägen 28-29, 45623 Kungshamn
Manufacturer	Llentab Steel AB

EPD STANDARDS, SCOPE AND VERIFICATION

Program operator	EPD Hub, hub@epdhub.com
Reference standard	EN 15804+A2:2019 and ISO 14025
PCR	EPD Hub Core PCR version 1.0, 1 Feb 2022
Sector	Byggprodukt
Category of EPD	Verifierad EPD från tredje part
Scope of the EPD	Cradle to gate with options, A4-A5, and modules C1-C4, D
EPD author	Maria Syversen, Llentab Steel AB
EPD verification	Independent verification of this EPD and data, according to ISO 14025: ☐ Internal certification ☑ External verification
EPD verifier	S.V as an authorized verifier acting for EPD Hub Limited

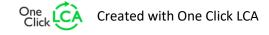
The manufacturer has the sole ownership, liability, and responsibility for the EPD. EPDs within the same product category but from different programs may not be comparable. EPDs of construction products may not be comparable if they do not comply with EN 15804 and if they are not compared in a building context.

PRODUCT

Product name	Llentab color coated polyester steel plates
Additional labels	
Product reference	VP45, TP45, TP46, IP18, MP45 and SP45
Place of production	Kungshamn, Sweden
Period for data	2021
Averaging in EPD	Inget medelvärde
Variation in GWP-fossil for A1-A3	%

ENVIRONMENTAL DATA SUMMARY

Declared unit	1 Kg
Declared unit mass	1 kg
GWP-fossil, A1-A3 (kgCO2e)	2,95E0
GWP-total, A1-A3 (kgCO2e)	2,98E0
Secondary material, inputs (%)	2.65
Secondary material, outputs (%)	95.5
Total energy use, A1-A3 (kWh)	10.5
Total water use, A1-A3 (m3e)	0.00178







PRODUCT AND MANUFACTURER

ABOUT THE MANUFACTURER

LLENTAB designs, manufactures, and sells multifunctional steel halls for a variety of industries and applications. Llentab Steel AB produces core steel, high profile sheet and roof and wall plate project-specific, at the production facility in Kungshamn (Sweden).

PRODUCT DESCRIPTION

Color coated polyester steel plates VP45, TP45, TP46, IP18, MP45 and SP45 Roll-shaped corrugated galvanized and painted steel sheet (GreenCoat®)

With different combinations of thickness, splicing and fastening, the product works for a wide variety of buildings with different uses. Normally, the sheet supports the insulation and waterproofing of the roof: underlay, vapor barrier, insulation layer and outer sealing and protective membrane or corrugated steel sheet.

Thicknesses between 0.5 and 0.75 mm Covering width between 750 and 1050 mm (VP45), (TP45), (TP46), (IP18), (SP45)

Standard materials; Galvanized – S280GD and S320GD +SSAB GreenCoat® Z275 both sides + polyester G35 both sides

Llentab AB and Llentab Steel AB have certificates for design and manufacturing control (FPC) for EN 1090-1, EXC 3 and our products are CE marked

EN1090-4:2018 - Technical requirements for cold-shaped sheet metal structures made of steel for roofs, floors and walls

EN14782:2006 - Self-supporting sheet metal for roofing

EN10143:2006 - Continuously hot metallized sheet metal and strips of steel

- Tolerances for dimensions and shape

EN 10346:2015 - Continuously hot metallized flat steel products for cold forming - Technical delivery regulations

EN 10169:2010+A1:2012 - Track coated steel sheet - Technical delivery regulations

For more information, please visit https://www.llentab.se/stalhallar/teknisk-information/

Further information can be found at www.llentab.com.

PRODUCT RAW MATERIAL MAIN COMPOSITION

Raw material category	Amount, mass- %	Material origin
Metals	98.2	Finland/Europe

Minerals

Fossil materials	1.8	Finland/Europe

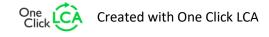
Bio-based materials

BIOGENIC CARBON CONTENT

Product's biogenic carbon content at the factory gate

Biogenic carbon content in product, kg C

Biogenic carbon content in packaging, kg C 0.00185





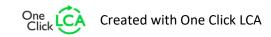


FUNCTIONAL UNIT AND SERVICE LIFE

Declared unit	1 Kg
Mass per declared unit	1 kg
Functional unit	
Reference service life	

SUBSTANCES, REACH - VERY HIGH CONCERN

Substances of very high concern	EC	CAS
The product does not contain any REACH SVHC substances		
in amount greater than 0,1 %		







PRODUCT LIFE-CYCLE

SYSTEM BOUNDARY

This EPD covers the life-cycle modules listed in the following table.

	Product Assembly stage			Use stage End of life stage							Beyond the system boundaries									
A1	A2	А3	A4	A5	B1	B2	В3	B4	B5	В6	B7	C1	C2	С3	C4	D				
X	x	x	x	x	MND	MND	MND	MND	MND	MND	MND	x	x	x	x	x				
Raw materials	Transport	Manufacturing	Transport	Assembly	Use	Maintenance	Repair	Replacement	Refurbishment	Operational energy use	Operational water use	Deconstr./demol.	Transport	Waste processing	Disposal	Reuse	Recovery	Recycling		

Modules not declared = MND, Modules not relevant = MNR.

MANUFACTURING AND PACKAGING (A1-A3)

The environmental impacts considered for the product stage cover the manufacturing of raw materials used in the production as well as packaging materials and other ancillary materials. Also, fuels used by machines, and handling of waste formed in the production processes at the manufacturing facilities are included in this stage. The study also considers the material losses occurring during the manufacturing processes as well as losses during electricity transmission.

Greencoat® Polyester supplied as coils, forms and cuts to the desired length. Roll forming oil is used during the process to reduce wear on the machine line and to ensure stable manufacturing results. The finished bundles are then packaged for delivery. The manufacturing process requires electricity and fuels for the various equipment as well as heating (pellet boiler). Steel waste produced at the plant is sent for recycling. The loss of material is taken into account.

TRANSPORT AND INSTALLATION (A4-A5)

Transportation impacts occurred from final products delivery to construction site (A4) cover fuel direct exhaust emissions, environmental impacts of fuel production, as well as related infrastructure emissions.

Average distance of transportation from production plant to building site is assumed as 400 km and the transportation method is assumed to be lorry. Vehicle capacity utilization volume factor is assumed to be 100 % which means full load. In reality, it may vary but as role of transportation emissions in total results is small, the variety in load is assumed to be negligible. Empty returns are not taken into account as it is assumed that return trip is used by the transportation company to serve the needs of other clients. Transportation does not cause losses as product are packaged properly.

Installation consumes 10 kWh of energy for assembling 1 tonne of product. This means that 0.01 kWh is required to assemble 1 kilogram of steel beam. Further, steel for bolts and fasteners is included in the modelling.

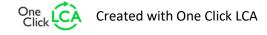
PRODUCT USE AND MAINTENANCE (B1-B7)

This EPD does not cover the use phase.

Air, soil, and water impacts during the use phase have not been studied.

PRODUCT END OF LIFE (C1-C4, D)

Demolition is assumed to take 0,01 kWh/kg of product. The source of energy is diesel fuel used by construction machines (C1). It is assumed that 100% of the waste is collected and transported to the waste treatment centre. Distance for transportation to treatment is assumed as 50 km and the transportation method is assumed to be lorry (C2). Approximately 95% of steel is assumed to be recycled based on World Steel Association, 2020 (C3). It is assumed that the rest 5 % of steel is taken to landfill for final disposal (C4). Due to the recycling process the end-of-life product is converted into a recycled steel (D).







MANUFACTURING PROCESS

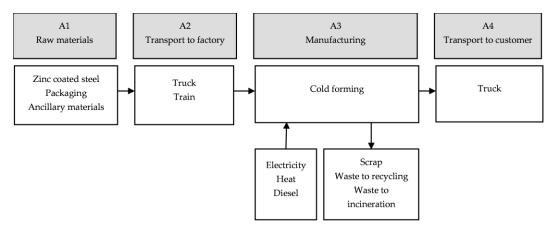
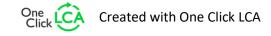


Figure 1. Overview of the studied product system for production of steel building.







LIFE-CYCLE ASSESSMENT

CUT-OFF CRITERIA

The study does not exclude any modules or processes which are stated mandatory in the reference standard and the applied PCR. The study does not exclude any hazardous materials or substances. The study includes all major raw material and energy consumption. All inputs and outputs of the unit processes, for which data is available for, are included in the calculation. There is no neglected unit process more than 1% of total mass or energy flows. The module specific total neglected input and output flows also do not exceed 5% of energy usage or mass.

ALLOCATION, ESTIMATES AND ASSUMPTIONS

Allocation is required if some material, energy, and waste data cannot be measured separately for the product under investigation. All allocations are done as per the reference standards and the applied PCR. In this study, allocation has been done in the following ways:

Data type	Allocation
Raw materials	Allocated by mass or volume
Packaging materials	Allocated by mass or volume
Ancillary materials	Allocated by mass or volume
Manufacturing energy and waste	Allocated by mass or volume

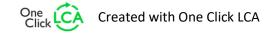
AVERAGES AND VARIABILITY

Type of average	Inget medelvärde
Averaging method	Inte tillämpbar
Variation in GWP-fossil for A1-A3	%

This EPD is product and factory specific and does not contain average calculations.

LCA SOFTWARE AND BIBLIOGRAPHY

This EPD has been created using One Click LCA EPD Generator. The LCA and EPD have been prepared according to the reference standards and ISO 14040/14044. Ecoinvent and One Click LCA databases were used as sources of environmental data.







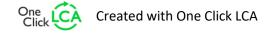
ENVIRONMENTAL IMPACT DATA

CORE ENVIRONMENTAL IMPACT INDICATORS – EN 15804+A2, PEF

Impact category	Unit	A1	A2	A3	A1-A3	A4	A5	B1	B2	В3	B4	B5	В6	В7	C1	C2	С3	C4	D
GWP – total ¹⁾	kg CO₂e	2,9E0	6,23E-2	1,4E-2	2,98E0	3,62E-2	3,56E-2	MND	3,3E-3	4,57E-3	2,57E-2	2,64E-4	-1,43E0						
GWP – fossil	kg CO₂e	2,88E0	6,27E-2	8,06E-3	2,95E0	3,65E-2	2,3E-2	MND	3,3E-3	4,57E-3	2,72E-2	2,63E-4	-1,44E0						
GWP – biogenic	kg CO₂e	2,11E-2	-3,95E-4	5,74E-3	2,65E-2	2,65E-5	1,25E-2	MND	9,17E-7	3,32E-6	-1,62E-3	5,22E-7	4,71E-3						
GWP – LULUC	kg CO₂e	2,85E-3	2,64E-5	1,78E-4	3,06E-3	1,1E-5	1,35E-5	MND	2,79E-7	1,37E-6	3,2E-5	7,82E-8	-2,88E-4						
Ozone depletion pot.	kg CFC-11e	2,32E-7	1,38E-8	1,91E-9	2,48E-7	8,58E-9	2,13E-9	MND	7,12E-10	1,07E-9	3,32E-9	1,08E-10	-4,65E-8						
Acidification potential	mol H⁺e	8,6E-2	2,86E-4	4,92E-5	8,63E-2	1,53E-4	1,31E-4	MND	3,45E-5	1,92E-5	3,02E-4	2,5E-6	-7,09E-3						
EP-freshwater ²⁾	kg Pe	1,85E-4	5,85E-7	6,47E-7	1,86E-4	2,97E-7	1,24E-6	MND	1,33E-8	3,72E-8	1,58E-6	3,18E-9	-8,63E-5						
EP-marine	kg Ne	5,27E-3	8,92E-5	1,28E-5	5,37E-3	4,62E-5	3,47E-5	MND	1,52E-5	5,78E-6	6,7E-5	8,61E-7	-1,37E-3						
EP-terrestrial	mol Ne	3,49E-1	9,84E-4	1,52E-4	3,5E-1	5,1E-4	3,76E-4	MND	1,67E-4	6,38E-5	7,72E-4	9,48E-6	-1,56E-2						
POCP ("smog") ³⁾	kg NMVOCe	1,36E-2	2,95E-4	5,31E-5	1,4E-2	1,64E-4	1,28E-4	MND	4,59E-5	2,05E-5	2,11E-4	2,75E-6	-7,44E-3						
ADP-minerals & metals ⁴⁾	kg Sbe	1,78E-4	1,95E-6	1,53E-7	1,8E-4	6,23E-7	4,61E-7	MND	5,03E-9	7,79E-8	1,34E-6	2,41E-9	-2,59E-5						
ADP-fossil resources	MJ	3,22E1	9,92E-1	3,96E-1	3,36E1	5,68E-1	2,82E-1	MND	4,54E-2	7,1E-2	3,35E-1	7,36E-3	-1,18E1						
Water use ⁵⁾	m³e depr.	1,8E0	3,35E-3	5,47E-3	1,81E0	2,11E-3	7,86E-3	MND	8,46E-5	2,64E-4	5,29E-3	3,4E-4	-6,72E-1						

USE OF NATURAL RESOURCES

Impact category	Unit	A1	A2	А3	A1-A3	A4	A5	B1	B2	В3	B4	B5	В6	В7	C1	C2	СЗ	C4	D
Renew. PER as energy ⁸⁾	MJ	2,32E0	2,14E-2	2,34E-1	2,57E0	7,15E-3	2,65E-2	MND	2,45E-4	8,94E-4	4,62E-2	5,95E-5	-1,19E0						
Renew. PER as material	MJ	0E0	0E0	7,18E-2	7,18E-2	0E0	-7,18E-2	MND	0E0	0E0	0E0	0E0	0E0						
Total use of renew. PER	MJ	2,32E0	2,14E-2	3,06E-1	2,64E0	7,15E-3	-4,53E-2	MND	2,45E-4	8,94E-4	4,62E-2	5,95E-5	-1,19E0						
Non-re. PER as energy	MJ	3,39E1	9,92E-1	3,81E-1	3,53E1	5,68E-1	2,82E-1	MND	4,54E-2	7,1E-2	3,35E-1	7,36E-3	-1,18E1						
Non-re. PER as material	MJ	0E0	0E0	1,43E-2	1,43E-2	0E0	-1,43E-2	MND	0E0	0E0	0E0	0E0	1,43E-2						
Total use of non-re. PER	MJ	3,39E1	9,92E-1	3,96E-1	3,53E1	5,68E-1	2,67E-1	MND	4,54E-2	7,1E-2	3,35E-1	7,36E-3	-1,18E1						
Secondary materials	kg	2,64E-2	0E0	3,97E-5	2,65E-2	0E0	1,31E-3	MND	0E0	0E0	0E0	0E0	5,74E-1						
Renew. secondary fuels	MJ	2,6E-10	0E0	0E0	2,6E-10	0E0	0E0	MND	0E0	0E0	0E0	0E0	0E0						
Non-ren. secondary fuels	MJ	3,3E-9	0E0	0E0	3,3E-9	0E0	0E0	MND	0E0	0E0	0E0	0E0	0E0						
Use of net fresh water	m³	1,5E-3	1,74E-4	1,03E-4	0.00178	1,18E-4	2,01E-4	MND	4,01E-6	1,48E-5	1,41E-4	8,05E-6	-9,91E-3						







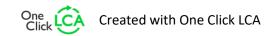
8) PER = Primary energy resources.

END OF LIFE – WASTE

Impact category	Unit	A1	A2	А3	A1-A3	A4	A5	B1	B2	В3	B4	B5	В6	B7	C1	C2	С3	C4	D
Hazardous waste	kg	6,54E-2	1,25E-3	1,02E-3	6,77E-2	5,52E-4	5,53E-3	MND	4,88E-5	6,9E-5	0E0	6,87E-6	-5,56E-1						
Non-hazardous waste	kg	7,93E-2	6,92E-2	1,77E-2	1,66E-1	6,1E-2	6,32E-2	MND	5,22E-4	7,64E-3	0E0	5E-2	-4,69E0						
Radioactive waste	kg	6,92E-4	6,71E-6	4,63E-6	7,03E-4	3,9E-6	1,11E-6	MND	3,18E-7	4,88E-7	0E0	4,87E-8	-2,44E-6						

END OF LIFE – OUTPUT FLOWS

Impact category	Unit	A1	A2	A3	A1-A3	A4	A5	B1	B2	В3	B4	B5	В6	B7	C1	C2	С3	C4	D
Components for re-use	kg	0E0	0E0	0E0	0E0	0E0	0E0	MND	0E0	0E0	0E0	0E0	0E0						
Materials for recycling	kg	0E0	0E0	1,62E-2	1,62E-2	0E0	1,05E-3	MND	0E0	0E0	9,55E-1	0E0	0E0						
Materials for energy rec	kg	0E0	0E0	0E0	0E0	0E0	0E0	MND	0E0	0E0	0E0	0E0	0E0						
Exported energy	MJ	0E0	0E0	0E0	0E0	0E0	5,2E-2	MND	0E0	0E0	0E0	0E0	0E0						

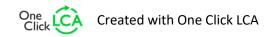






ENVIRONMENTAL IMPACTS – EN 15804+A1, CML / ISO 21930

Impact category	Unit	A1	A2	A3	A1-A3	A4	A5	B1	B2	В3	B4	B5	B6	B7	C1	C2	C3	C4	D
Global Warming Pot.	kg CO₂e	2,67E0	6,62E-2	8,09E-3	2,75E0	3,62E-2	2,25E-2	MND	3,27E-3	4,53E-3	2,67E-2	2,58E-4	-1,37E0						
Ozone depletion Pot.	kg CFC-11e	2,1E-11	1,18E-8	2,6E-9	1,44E-8	6,82E-9	1,86E-9	MND	5,63E-10	8,53E-10	2,73E-9	8,59E-11	-4,05E-8						
Acidification	kg SO₂e	5,92E-3	1,63E-4	3,62E-5	6,12E-3	7,43E-5	8,21E-5	MND	4,87E-6	9,29E-6	1,91E-4	1,04E-6	-5,84E-3						
Eutrophication	kg PO₄³e	6,51E-4	3,69E-5	1,71E-5	7,05E-4	1,5E-5	5,18E-5	MND	8,57E-7	1,88E-6	7,36E-5	2,02E-7	-3,97E-3						
POCP ("smog")	kg C ₂ H ₄ e	5,81E-4	9,69E-6	2,23E-6	5,93E-4	4,71E-6	9,7E-6	MND	5,01E-7	5,89E-7	8,86E-6	7,64E-8	-9,43E-4						
ADP-elements	kg Sbe	1,78E-4	1,95E-6	1,53E-7	1,8E-4	6,23E-7	4,61E-7	MND	5,03E-9	7,79E-8	1,34E-6	2,41E-9	-2,59E-5						
ADP-fossil	MJ	3,22E1	9,92E-1	3,96E-1	3,36E1	5,68E-1	2,82E-1	MND	4,54E-2	7,1E-2	3,35E-1	7,36E-3	-1,18E1						







VERIFICATION STATEMENT

VERIFICATION PROCESS FOR THIS EPD

This EPD has been verified in accordance with ISO 14025 by an independent, third-party verifier by reviewing results, documents and compliancy with reference standard, ISO 14025 and ISO 14040/14044, following the process and checklists of the program operator for:

- This Environmental Product Declaration
- The Life-Cycle Assessment used in this EPD
- The digital background data for this EPD

Why does verification transparency matter? Read more online This EPD has been generated by One Click LCA EPD generator, which has been verified and approved by the EPD Hub.

THIRD-PARTY VERIFICATION STATEMENT

I hereby confirm that, following detailed examination, I have not established any relevant deviations by the studied Environmental Product Declaration (EPD), its LCA and project report, in terms of the data collected and used in the LCA calculations, the way the LCA-based calculations have been carried out, the presentation of environmental data in the EPD, and other additional environmental information, as present with respect to the procedural and methodological requirements in ISO 14025:2010 and reference standard.

I confirm that the company-specific data has been examined as regards plausibility and consistency; the declaration owner is responsible for its factual integrity and legal compliance.

I confirm that I have sufficient knowledge and experience of construction products, this specific product category, the construction industry, relevant standards, and the geographical area of the EPD to carry out this verification.

I confirm my independence in my role as verifier; I have not been involved in the execution of the LCA or in the development of the declaration and have no conflicts of interest regarding this verification.

Silvia Vilčeková, as an authorized verifier acting for EPD Hub Limited 06.03.2023



